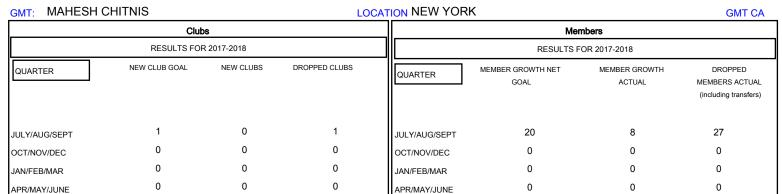
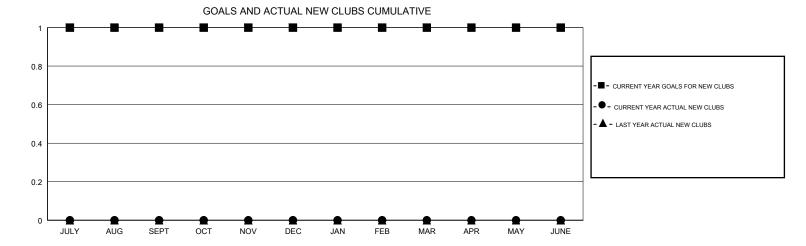


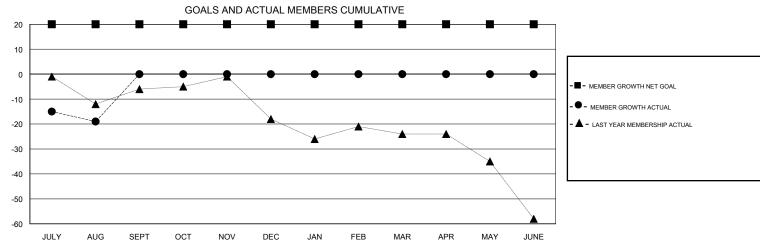
MONTHLY MEMBERSHIP PROGRESS REPORT

District 20 O

Results as of: 08/31/2017







DROPPED CLUBS: 1 DROPPED MEMBERS		6 CLUBS OF 54 ADDED 1 OR MORE NEW MEMBERS	GENDER DISTRIBUTION MALE 950 (63.89%) FEMALE 537 (36.11%) Women Percentage Fiscal Year Goal: 40%	
DECEASED	5	CLICK HERE FOR CUMULATIVE MEMBERSHIP DATA	TOTAL FAMILY UNIT MEMBERS	380
CLUB CANCELLED	0		20	200
OTHER 2	22		FAMILY MEMBERS PAYING HALF DUES	200
TOTAL 2	27			